INDUSTRIAL SPARK-IGNITED GENERATOR SET

Standby Power Rating 300 kW, 375 kVA, 50 Hz

Demand Response Rating 300 kW. 375 kVA. 50 Hz

Prime Power Rating 270 kW, 338 kVA, 50 Hz



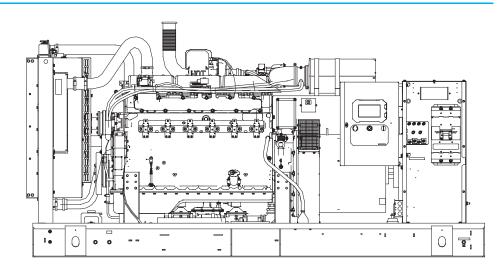


Image used for illustration purposes only

Codes and Standards

Not all codes and standards apply to all configurations. Contact factory for details.





UL2200, UL6200, UL1236, UL489



CSA C22.2, B149





BS5514 and DIN 6271



SAE J1349



NFPA 37, 70, 99, 110



NEC700, 701, 702, 708



ISO 3046, 7637, 8528, 9001

FEATURES

Honny ensures superior quality by designing and manufacturing most of its generator components, such as alternators, enclosures, control systems and communications software. Honny also makes its own spark-ignited engines, and you'll find them on every Honny gaseous-fueled generator. We engineer and manufacture them from the block up — all at our facilities throughout China. Applying natural gas and LP-fueled engines to generators requires advanced engineering expertise to ensure reliability, durability and necessary performance. By designing specifically for these dry, hotter-burning fuels, the engines last longer and require less maintenance. Building our own engines also means we control every step of the supply chain and delivery process, so you benefit from singlesource responsibility.

Plus, Honny Company Limited's distribution network provides all parts and service so you don't have to deal with third-party suppliers. It all leads to a positive owner experience and higher confidence level. Honny spark-ignited engines give you more options in commercial and industrial generator applications as well as extended run time from utility-supplied natural gas.

Generators

STANDARD FEATURES

ENGINE SYSTEM

- Oil Drain Extension
- Air Cleaner
- Fan Guard
- Stainless Steel Flexible Exhaust Connection
- · Factory Filled Oil and Coolant
- · Radiator Duct Adapter (Open Set Only)
- Critical Silencer/Catalyst

Fuel System

- · Fuel Connection on Frame
- · Primary and Secondary Fuel Shutoff

Cooling System

- · Closed Coolant Recovery System
- Resistant Hoses
- Factory-Installed Radiator
- 50/50 Ethylene Glycol Antifreeze
- · Radiator Drain Extension

Electrical System

- · Battery Charging Alternator
- Battery Cables
- Battery Tray
- Rubber-Booted Engine Electrical Connections
- · Solenoid Activated Starter Motor

ALTERNATOR SYSTEM

- . Main Line Circuit Breaker
- Fault Protector
- Class H Insulation Material
- 2/3 Pitch
- Skewed Stator
- Brushless Excitation
- Sealed Bearings
- · Amortisseur Winding
- · Full Load Capacity Alternator

GENERATOR SET

- Internal Genset Vibration Isolation
- · Separation of Circuits High/Low Voltage
- Separation of Circuits Multiple Breakers
- Wrapped Exhaust Piping
- · Standard Factory Testing
- 2 Year Limited Warranty (Standby Rated Units)
- Silencer Mounted in the Discharge Hood (Enclosed Units Only)
- Ready to Accept Full Load in <10 Seconds

ENCLOSURE (If Selected)

- Rust-Proof Fasteners with Nylon Washers to Protect Finish
- High Performance Sound-Absorbing Material (Sound Attenuated Enclosures)
- Gasketed Doors
- Stamped Air-Intake Louvers
- Upward Facing Discharge Hood (Radiator and Exhaust)
- · Stainless Steel Lift Off Door Hinges
- Stainless Steel Lockable Handles
- Textured Polyester Powder Coat

CONTROL SYSTEM



Digital Control Panel UK-DSE

Program Functions

- Programmable Crank Limiter
- · Programmable Exerciser
- Programmable Logic Controller
- RS-232/485 Communications
- All Phase Sensing Digital Voltage Regulator
- · 2-Wire Start Capability

- Date/Time Fault History (Event Log)
- Isochronous Governor Control
- Waterproof/Sealed Connectors
- Audible Alarms and Shutdowns
- · Not in Auto (Flashing Light)
- Auto/Off/Manual Switch
- E-Stop
- Programmable
- · Customizable Alarms, Warnings, and Events
- Modbus[®] Protocol
- · Predictive Maintenance Algorithm
- · Sealed Boards
- Password Parameter Adjustment Protection
- Single Point Ground
- · 16 Channel Remote Trending
- 0.2 Msec High Speed Remote Trending
- Alarm Information Automatically Annunciated on the Display

Full System Status Display

- Power Output (kW)
- Power Factor

- · kW Hours, Total, and Last Run
- Real/Reactive/Apparent Power
- All Phase AC Voltage
- · All Phase Currents
- Oil Pressure
- Coolant Temperature
- Coolant Level
- Engine Speed
- Battery Voltage
- Frequency

Alarms and Warnings

- Oil Pressure
- Coolant Temperature
- Coolant Level
- · Low Fuel Pressure
- Engine Overspeed
- Battery Voltage
- Alarms and Warnings Time and Date Stamped
- Snap Shots of Key Operation Parameters During Alarms and Warnings
- Alarms and Warnings Spelled Out (No Alarm Codes)

PARALLELING CONTROLS (If Selected)

- Auto-Synchronization Process
- Isochronous Load Sharing
- Reverse Power Protection

- Maximum Power Protection
- Electrically Operated, Mechanically Held Paralleling Switch
- Sync Check System
- Independent On-Board Paralleling
- Optional Programmable Logic Full Auto Back-Up Controls
- Shunt Trip and Auxiliary Contact

NG300 | 14.2L | 300 kW

INDUSTRIAL SPARK-IGNITED GENERATOR SET

WWW.HONNY.COM



CONFIGURABLE OPTIONS

ENGINE SYSTEM

- O Engine Block Heater
- Oil Heater
- O Air Filter Restriction Indicator
- Radiator Stone Guard (Open Set Only)
- O Baseframe Cover/Rodent Guard
- O Level 1 Fan and Belt Guards (Enclosed Units Only)
- O Shipped Loose Critical Silencer (Open Set Only)

FUEL SYSTEM

O Flexible Fuel Line

ELECTRICAL SYSTEM

- O Battery Charger
- O Battery Wires

ALTERNATOR SYSTEM

- Alternator Upsizing
- O Anti-Condensation Heater
- O Tropical Coating

CIRCUIT BREAKER OPTIONS

- O 2nd Main Line Circuit Breaker
- O Shunt Trip and Auxiliary Contact
- O Electronic Trip Breakers

GENERATOR SET

- Demand Response Rating
- Extended Factory Testing (3-Phase Only)
- O IBC Seismic Certification
- O 12 Position Load Center

WEATHER PROTECTED ENCLOSURE

- O Weather Protected Enclosure
- O Level 1 Sound Attenuated
- O Level 2 Sound Attenuated
- O Level 2 Sound Attenuated with Motorized Dampers
- O Steel Enclosure
- O Aluminum Enclosure
- Up to 200 MPH Wind Load Rating (Contact Factory for Availability)
- O AC/DC Enclosure Lighting Kit
- O Enclosure Heaters
- O Door Open Alarm Switch

CONTROL SYSTEM

- NFPA 110 Compliant Level 1 21-Light Remote Annunciator
- O Remote Relay Assembly (8 or 16)
- O Remote E-Stop (Break Glass-Type, Surface Mount)
- Remote E-Stop (Red Mushroom-Type, Surface Mount)
- O Remote E-Stop (Red Mushroom-Type, Flush Mount)
- O 10A Engine Run Relay
- O Ground Fault Annunciator
- O 100 dB Alarm Horn
- O Damper Alarm Contacts (Motorized Dampers Only)
- O 120V GFCI and 240V Outlets
- O Auxiliary Circuit Breaker Contacts to Controller

WARRANTY (Standby Gensets Only)

- O 2 Year Extended Limited Warranty
- 5 Year Limited Warranty
- 5 Year Extended Limited Warranty
- O 7 Year Extended Limited Warranty
- 10 Year Extended Limited Warranty

ENGINEERED OPTIONS

ENGINE SYSTEM

O Fluid Containment Pans

CONTROL SYSTEM

O Battery Disconnect Switch

ALTERNATOR SYSTEM

O 3rd Breaker System

GENERATOR SET

- O Special Testing
- O Battery Box

NG300 | 14.2L | 300 kW

INDUSTRIAL SPARK-IGNITED GENERATOR SET

WWW.HONNY.COM



APPLICATION AND ENGINEERING DATA

ENGINE SPECIFICATIONS

G	er	nei	ral

Make	Honny
Cylinder #	6
Туре	In-line
Displacement - in ³ (L)	864.71 (14.2)
Bore - in (mm)	5.31 (135)
Stroke - in (mm)	6.50 (165)
Compression Ratio	9.5:1
Intake Air Method	Turbocharged/Aftercooled
Number of Main Bearings	7
Connecting Rods	Steel Alloy
Cylinder Head	Cast Iron
Cylinder Liners	Ductile Iron
Ignition	Electronic
Piston Type	Aluminum
Crankshaft Type	Ductile Iron
Lifter Type	Solid
Intake Valve Material	Special Heat-Resistant Steel
Exhaust Valve Material	High Temp Steel Alloy
Hardened Valve Seats	High Temp Steel Alloy

Engine Governing

Governor	Electronic
Frequency Regulation (Steady State)	±0.25%

Lubrication System

Oil Pump Type	Gear
Oil Filter Type	Full-Flow with Cartridge
Crankcase Capacity - qt (L)	36.2 (34.3)

Cooling System

Cooling System Type	Pressurized Closed Recovery	
Fan Type	Pusher	
Fan Speed - RPM	1,894	
Fan Diameter - in (mm)	34 (864)	

Fuel System

Fuel Type	Natural Gas
Carburetor	Down Draft
Secondary Fuel Regulator	Standard
Fuel Shut Off Solenoid	Standard
Operating Fuel Pressure - in H ₂ O (kPa)	7 - 11 (1.7 - 2.7)

Engine Electrical System

System Voltage	24 VDC
Battery Charger Alternator	57.5 A
Battery Size	See Battery Index 0161970SBY
Battery Voltage	(2) - 12 VDC
Ground Polarity	Negative

ALTERNATOR SPECIFICATIONS

Standard Model	K0300124Y12
Poles	4
Field Type	Revolving
Insulation Class - Rotor	Н
Insulation Class - Stator	Н
Total Harmonic Distortion	<5%
Telephone Interference Factor (TIF)	<50

Standard Excitation	Brushless Excitation
Bearings	Single Sealed Ball
Coupling	Direct via Flexible Disc
Prototype Short Circuit Test	Yes
Voltage Regulator Type	Full Digital
Number of Sensed Phases	All
Regulation Accuracy (Steady State)	±0.25%

NG300 | 14.2L | 300 kW

INDUSTRIAL SPARK-IGNITED GENERATOR SET

WWW.HONNY.COM



OPERATING DATA

POWER RATINGS - NATURAL GAS

	Standby/Demand Response		Р	rime	
Three-Phase 120/208 VAC @0.8pf	300 kW/375 kVA	Amps: 1,042	270 kW/338 kVA	Amps: 938	
Three-Phase 277/480 VAC @0.8pf	300 kW/375 kVA	Amps: 452	270 kW/338 kVA	Amps: 406	
Three-Phase 346/600 VAC @0.8pf	300 kW/375 kVA	Amps: 361	270 kW/338 kVA	Amps: 325	

MOTOR STARTING CAPABILITIES (skVA)

skVA vs. Voltage Dip

	• .			
277/480 VAC	30%	208/240 VAC	30%	
K0300124Y12	790	K0300124Y21	609	_

FUEL CONSUMPTION RATES*

Natural Gas – scfh (m³/hr)

Percent Load	Standby/Demand Response	Prime
25%	1,260 (35.7)	1,200 (34.0)
50%	1,980 (56.1)	1,860 (52.7)
75%	2,700 (76.5)	2,460 (69.7)
100%	3,420 (96.8)	3,120 (88.3)

^{*} Fuel supply installation must accommodate fuel consumption rates at 100% load.

COOLING

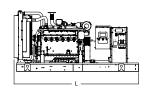
		Standby/Demand Response	Prime
Air Flow (Fan Air Flow Across Radiator)	scfm (m³/min)	15,946 (451.5)	15,946 (451.5)
Coolant Flow	gpm (Lpm)	90 (340.7)	90 (340.7)
Coolant System Capacity	gal (L)	15 (54.9)	15 (54.9)
Maximum Operating Ambient Temperature	°F (°C)	122 (50)	122 (50)
Maximum Operating Ambient Temperature (Before Derate)		See Bulletin No. 0199270SSD	
Maximum Radiator Backpressure	in H ₂ O (kPa)	0.5 (0.12)	0.5 (0.12)

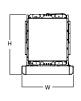
COMBUSTION AIR REQUIREMENTS

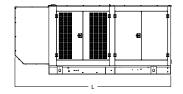
	Standby/Demand Response	Prime	
Flow at Rated Power - scfm (m ³ /min)	540 (15.3)	497 (14.1)	

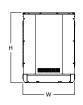
ENGINE				EXHAUST			
		Standby/Demand Response	Prime			Standby/Demand Response	Prime
Rated Engine Speed	RPM	1,500	1,500	Exhaust Flow (Rated Output)	scfm (m³/min)	1,875 (53)	1,698 (48)
Horsepower at Rated kW**	hp	448	403	Max. Backpressure (Post Silencer)	inHg (kPa)	0.75 (2.54)	0.75 (2.54)
Piston Speed	ft/min (m/min)	1,950 (594)	1,950 (594)	Exhaust Temp (Rated Output - Post Silencer)	°F (°C)	1,415 (768)	1,385 (752)
RMFP	nsi (kPa)	227 (1.568)	205 (1 411)				

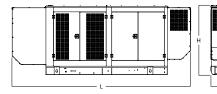
DIMENSIONS AND WEIGHTS*

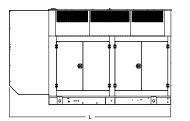


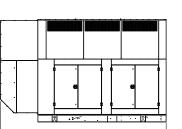


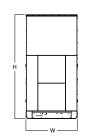












OPEN SET (Includes Exhaust Flex)

LxWxH-in (mm)	136.0 (3,454) x 57.1 (1,450) x 67.9 (1,725)
Weight - lbs (kg)	6,200 - 6,587 (2,812 - 2,987)

WEATHER PROTECTED ENCLOSURE

L x W x H - in (mm)	174.7 (4,437) x 57.5 (1,461) x 77.8 (1,976)
Weight - lbs (kg)	Steel: 7,535 - 7,919 (3,417 - 3,591) Aluminum: 6,978 - 7,359 (3,165 - 3,337)

LEVEL 1 SOUND ATTENUATED ENCLOSURE

L x W x H - in (mm)	200.2 (5,085) x 57.5 (1,461) x 77.8 (1,976)
Weight - Ibs (kg)	Steel: 7,770 - 8,273 (3,524 - 3,752) Aluminum: 7,176 - 7,625 (3,254 - 3,458)

LEVEL 2 SOUND ATTENUATED ENCLOSURE

L x W x H - in (mm)	180.6 (4,587) x 57.5 (1,461) x 111.3 (2,827)
Weight - lbs (kg)	Steel: 8,804 - 9,188 (3,993 - 4,167) Aluminum: 7,423 - 7,870 (3,366 - 3,569)

LEVEL 3 SOUND ATTENUATED ENCLOSURE

L x W x H - in (mm)	207.3 (5,265) x 63.7 (1,618) x 128.9 (3,274)
Weight - lbs (kg)	Steel: 10,718 - 11,080 (4,861 - 5,025)

Specification characteristics may change without notice. Dimensions and weights are for preliminary purposes only. Please consult www.honny.com for detailed installation drawings

^{*} All measurements are approximate and for estimation purposes only.